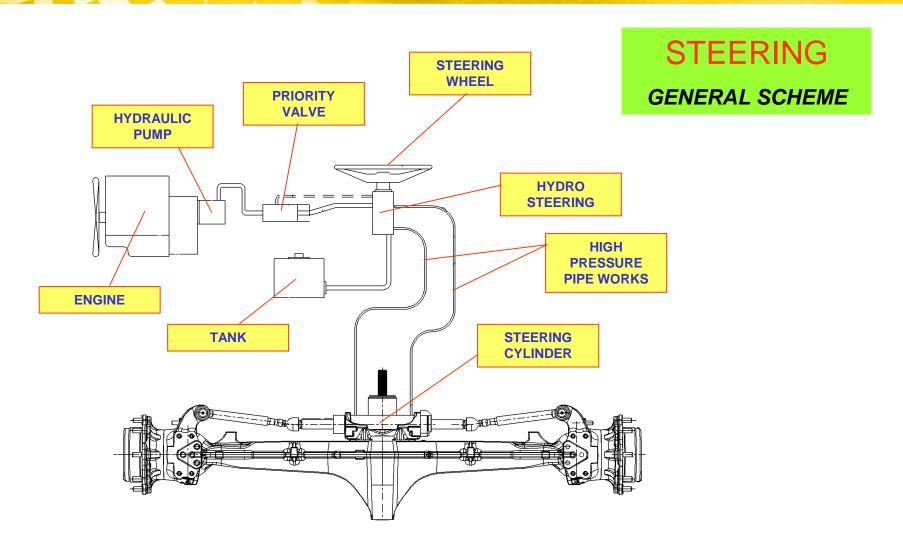
# Steering System








### **Steering System: Characteristics**

- ➤ Load sensing steering system with priority valve
- ➤ Double acting steering cylinder
- > Cylinder in protected position
- ➤ Max steering angle 50°



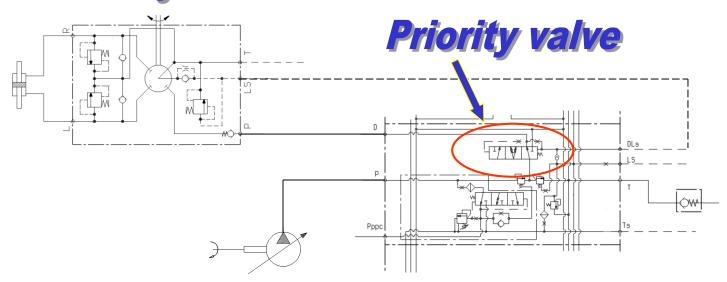
#### **Steering radius:**

	Wheel braked	Wheel not braked
	(mm)	(mm)
Bucket edge	4.950	5.450
Tire edge	3.400	4.000





## **Power steering**



#### **STEERING UNIT:**

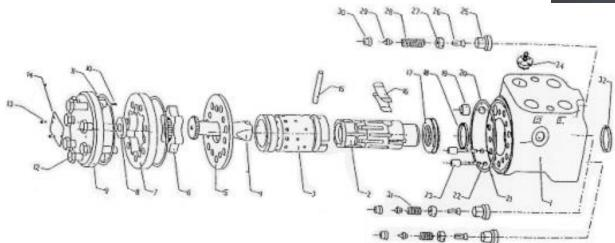
- control valve
- rotating oil dispenser (oil volume supplied to the cylinder is proportionate to the angle of rotation of the steering wheel).



## Steering pump



## **Explosed of the Steering Pump**



Customer Service Department

